TECHNICAL SPECIFICATIONS



DOT 50x17 P **SUPERFAST**

DOT 50x25 P SUPERFAST

PORTABLE · DOT PEEN MARKING

 Portable dot peen marking unit with maximum **speed**, especially designed to mark pieces in any area and position.



ADVANTAGES

- Maximum marking speed, for all kinds of materials and hardnesses up to 62HRC.
- Its easy-to-disassemble protective system reduces maintenance times.
- Maximum reliability, uninterrupted productions, and reduced maintenance costs.
- · Highly robust and long-lasting, thanks to the high quality of its components.

- Circular connector to facilitate assembly and disassembly. Possibility of 90-degree rotation.
- COUTH brand is backlit with two-colour LED, providing visual identification of the marking machine's status.
- · May be purchased with window kit, increasing the machine's support of the part, guaranteeing higher marking quality. (Code 2274550)

CHARACTERISTICS

- 50 by 17 mm marking area.
- 50 by 25 mm marking area.
- Speed up to 16 characters/second.
- Hardness of materials to mark up to 62HRC.
- 6-bar air pressure.
- Different head types, depending on marking needs: pneumatic (N7SB, N10SB, N14SB, N20SB) and electric (S2, S6). • PC edition programme:
- Protection system that is easy to assemble and disassemble .
- 5-metre robotics wire.

Other lengths: 10 and 15 metres.

- •Marking alphanumeric codes, logotypes, DATAMATRIX[™], QR codes, etc.
- Built-in support; point or window option, depending on the piece to mark.
- Connection with COUTHsmartbox control for integration into production lines (see technical specifications for more information).

COUTHvector, logotype creation.

COUTHedit, marking file creation.

- **COUTHmonitor**, machine status monitoring.
- COUTHlink. Library to facilitate connectivity between COUTH smartbox and the production line PLC.

www.couth.com

I TECHNICAL SPECIFICATIONS



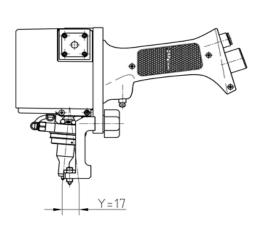
DOT 50x17 P SUPERFAST

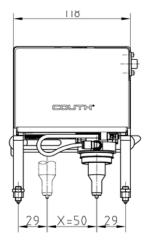
PORTABLE · DOT PEEN MARKING

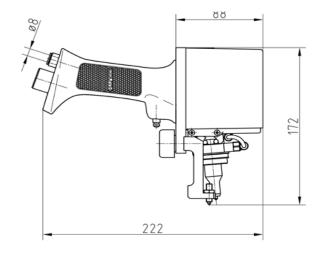
DIMENSIONS

DOT 50X17 P

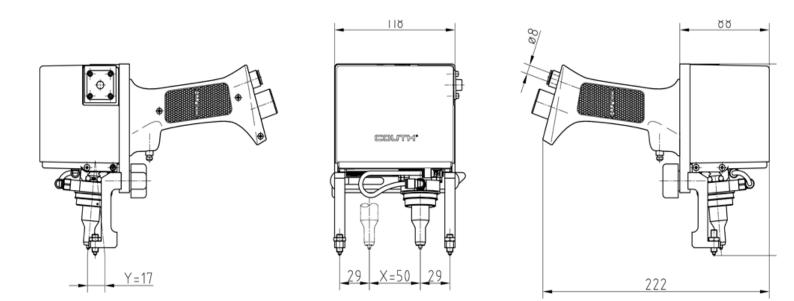








DOT 50X17 P WITH WINDOW KIT (CODE 2274550)



I TECHNICAL SPECIFICATIONS

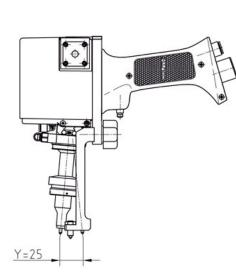


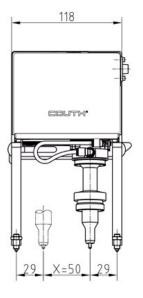
DOT 50x25 P SUPERFAST

PORTABLE · DOT PEEN MARKING

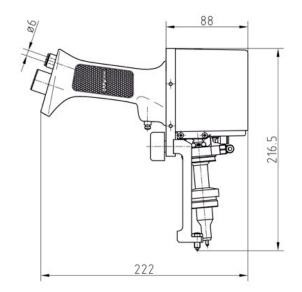
DIMENSIONS

DOT 50X25 P









DOT 50X25 P WITH WINDOW KIT (CODE 2274550

